#### PLANNING, TRANSPORTATION AND ECONOMIC DEVELOPMENT ADVISORY COMMITTEE

Saanich Municipal Hall, Council Chambers Thursday, September 10, 2020, 5:30 pm – 7:30 pm

Due to COVID-19 measures, Saanich is unable to accommodate the public for any Council, Committee of the Whole, Advisory, Board or Foundation meetings while maintaining the limits on large gatherings due to the Public Health Order.

As per the Order of the Minister of Public Safety and Solicitor General, Emergency Program Act, Ministerial Order No. M192, public attendance at the meeting is not required if it cannot be accommodated in accordance with the applicable requirements or recommendations under the Public Health Act.

To register to hear this meeting by telephone, please email clerksec@saanich.ca or telephone 250-475-5501. You are asked to provide your name and an email address where instructions can be sent to you, along with and the name and date of the advisory committee meeting you wish to hear. The registration deadline is 12:00 p.m. noon on the day of the meeting.

#### \*\*\* Territorial Acknowledgement \*\*\*

#### 1. CHAIR'S COMMENTS

#### 2. SOUTH ISLAND PROSPERITY PARTNERSHIP UPDATE

Presentation – CEO, South Island Prosperity Partnership (attachment)

#### 3. E-MOBILITY STRATEGY

Presentation – Senior Sustainability Planner

#### 4. UPTOWN CORRIDOR UPDATE

Presentation – Manager of Community Planning

#### **SOUTH ISLAND**

# PR SPERITY PARTNERSHIP

Emilie de Rosenroll, CEO

Collaboration today. Prosperity tomorrow.

#### Who is SIPP?

This diverse alliance of 66 public and privatesector partners in Greater Victoria works collaboratively to bolster regional economic and social prosperity.


- 11 Local Governments
- 9 First Nations
- 3 Post-Secondary Institutions
- 9 Industry Associations & Non-profits
- 30+ Major Employers



"A sustainable world means working together to create prosperity for all." — Jacqueline Novogratz

#### **Our Mission**

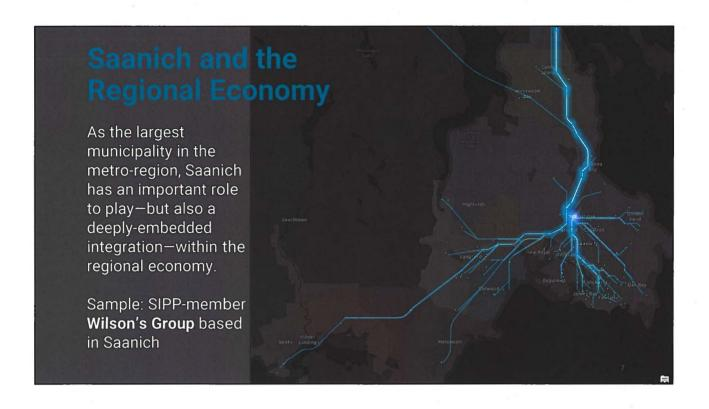
- SIPP facilitates and promotes development of an inclusive, productive and resilient economy on South Vancouver Island.
- We help to create a more collaborative region and a vibrant place to live, work, study and do business.




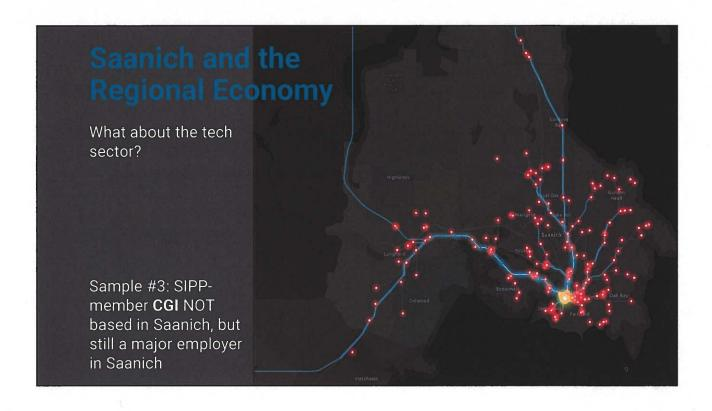








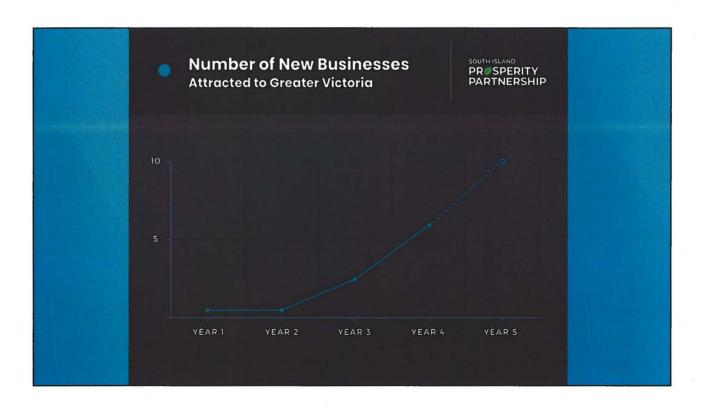


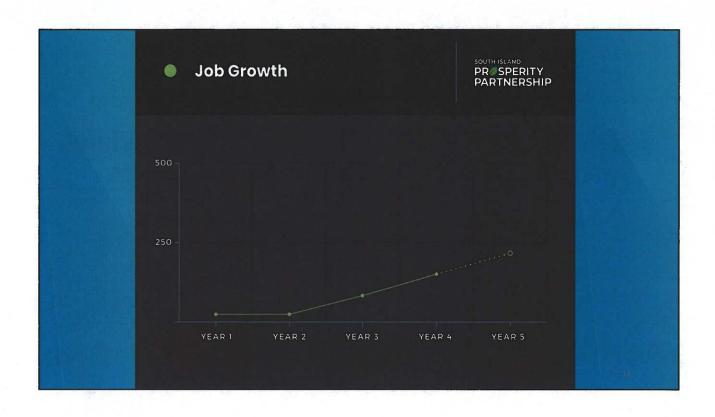


## **Constitutional Purpose**

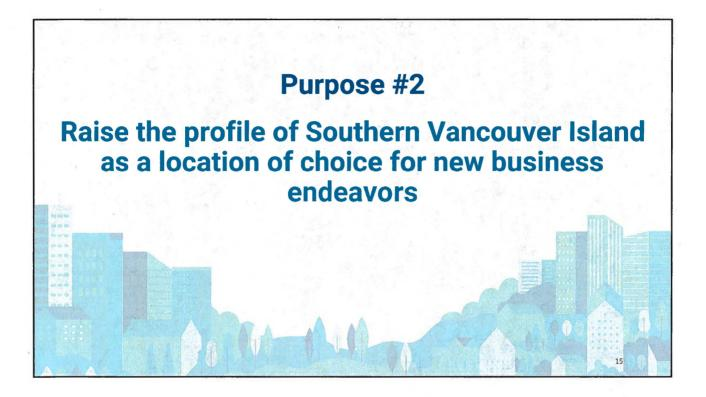
- 1. **Diversify the regional economy**, promote better employment opportunities and increased quality of life for citizens.
- 2. Raise region's profile as a location of choice for new businesses.
- 3. Work collaboratively with First Nations to achieve economic reconciliation.
- 4. Maximize Federal, Provincial funding for regional economic development
- Provide support for entrepreneurs and businesses to increase their ability to prosper and create jobs.
- Collaborate with municipal economic development and regional trade association initiatives.

# Diversify and strengthen the regional economy; promote better employment opportunities and increased quality of life for citizens of the region













& South Vancouver Island

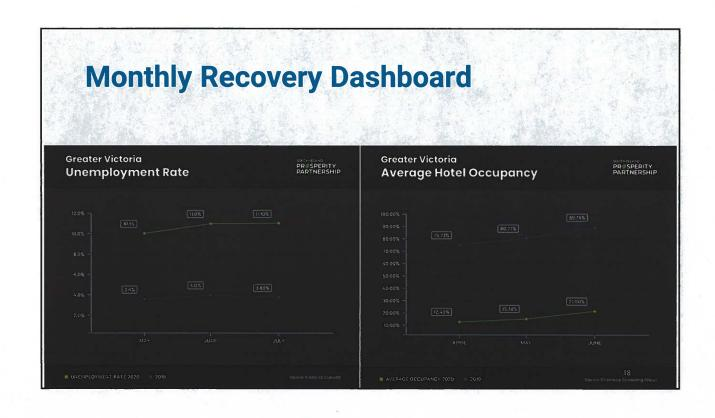
- Promote the region's strategic location, talent, lifestyle and business advantages to companies looking to startup or expand here.
- Provide businesses with the necessary market information, suppliers and other contacts they need to inform their investment decisions.
- Assist with the logistics of setting up a business here — from exploring locations to finding talent, settling inbound employees and sharing export development opportunities.



# **Prosperity Index**

Through this comprehensive look at our past economy — and by continually monitoring key indicators as we move toward recovery — we will be able to guide our new economy into a prosperous future.

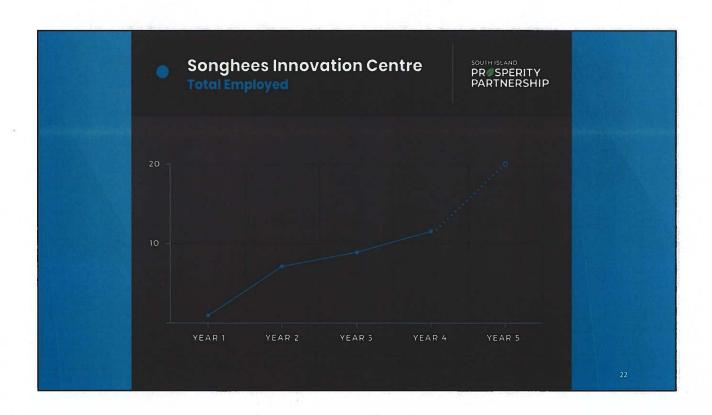


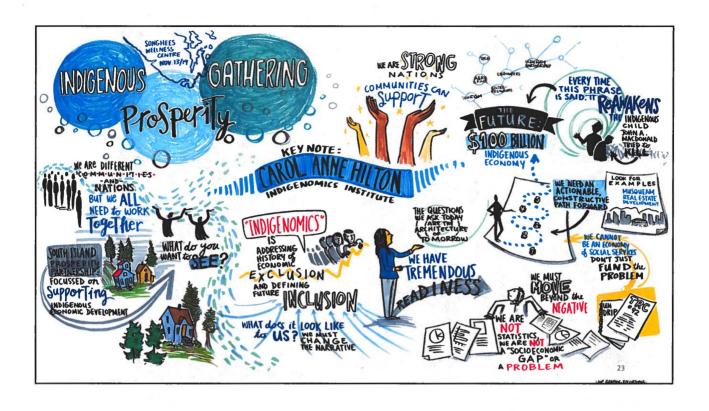


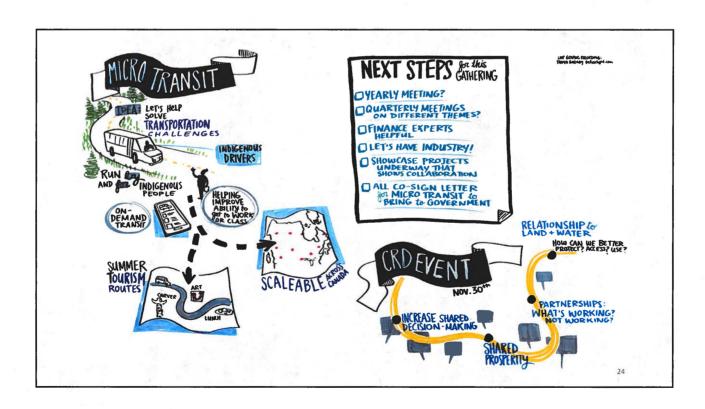
















#### Rising Economy Taskforce

- SIPP acted proactively to launch the Rising Economy Taskforce to coordinate a strong local response to the economic crisis created by COVID-19.
- Largest coordinated industry-led recovery effort in B.C.
- Works with 11 sector committees to inform a robust recovery strategy.
- Establishes a regional plan to accelerate recovery efforts through inclusive growth, with a focus on regional resiliency.




## **Progress**

- 10 committee reports
- +120 stakeholders
- +50 total meetings / workshops
- +250 surveys
- +39 recommendations
- 9 recovery themes


#### Next:

- Immediate actions: quick wins, advocacy priorities and partnership opportunities
- Regional Recovery Strategy and Rising Economy Week in November



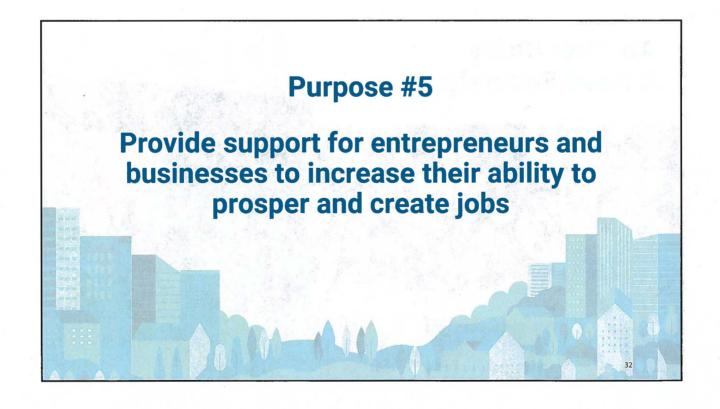
# **Early Traction**

- 'COVIDSafe' verification app w/ BC Gov and Retail, Services, & Restaurants Committee
- Micro-Credential training for upskilling displaced workers in digital marketing w/ Alacrity Foundation, BC Gov
- Ocean Futures Innovation Hub feasibility study w/ Ocean & Marine Committee, Association of BC Marine Industries, Federal Gov, City of Victoria
- Funding received from Fed Gov for "shovelworthy" proposals from TF recommendations



Timeline	Who	When	Status		
Establish Leadership	SIPP	April	✓		
Situation Analysis and Future-Casting	Committees	May - July	✓		
Committee Reports	Committees	August 10	✓		
Taskforce Q&A on Committee Reports	Taskforce	August 18	٧		
Create Working Definitions of Vision, Priorities, Goals, Measures	Working Group	Sept 14, 18			
Review Working Draft of Rising Economy Recovery Strategy	Taskforce	October 20			
Rising Economy Week	Public	November 16-20	30		






## **Trade Accelerator Program**



Average growth of 23% in international sales 6 months after participation **TAP Participants** 

have penetrated more than 40 markets including China, U.S., Mexico, Australia, New Zealand, Japan, Italy, U.K. to name a few 100% of participating

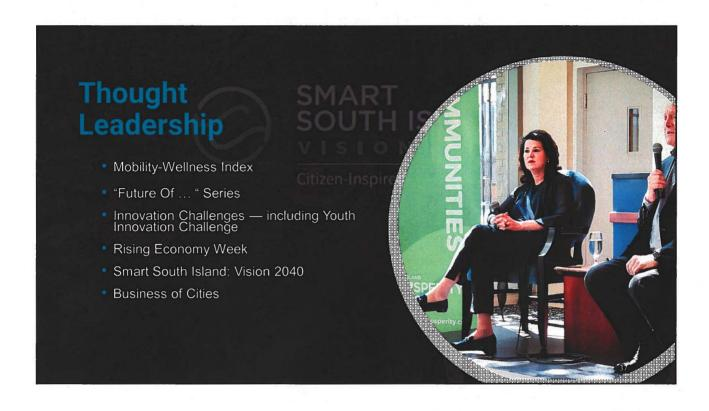
companies declared themselves better prepared to do business internationally upon completing the program





# **Highlights**

- 1. Ocean Futures Innovation Hub Cluster Strategy Leadership
- 2. Input on Municipal Strategies and Plans (e.g. Victoria 3.0 Steering Committee)
- 3. Research and thought leadership Business of Cities
- 4. SIPP Municipal Representative Body Partners Committee
- 5. Local Economic Development Roadmap Esquimalt Pilot
- 6. Rising Economy Taskforce Over 120 Stakeholder Actively Engaged
- 7. Canada's Smart Cities Challenge Over 100 Stakeholders Actively Engaged
- 8. One Planet Collaborative Platform for Sustainability Capacity
- 9. Working Partnership with 5 South Island Chambers of Commerce
- 10. Support to Matrix Institute (UVIC) in developing PPE supply capacity
- 11.Public Events and Services, e.g. Innovation Challenges, Smart South Island Symposium, Smart Mobility Fair, Indigenous Prosperity Gathering, Mentor Network, Geeks on Floats, Trade Accelerator Program



#### **Awards**

- Gold, Excellence in Economic Development Award 2019, International Economic Development Council (IEDC)
- Bronze, Excellence in Economic
  Development Award 2018, International
  Economic Development Council (IEDC)
- Smart 21 Communities Award, Intelligent Community Forum (ICF) — the first time Greater Victoria has received the honour
- Governance Award, Smart City World Expo (SIPP was shortlisted in the top five from 473 cities worldwide)



# **The SIPP Team**

Our small, agile team is passionate about economic recovery and smart growth for the South Island.



39

# 5 Year Renewed Funding Request

							100									
South Island Pr	osperity Partnership								- Howards - Ve	CP	I Increase				70.0	
Funding Model					11/4 - 11/4		2.50%		2.50%		2.50%		2.50%		2.50%	
					CURRENT		YR1 PROPOSED		YR2		YR3		YR4		YR5	
	2016 Census + 2018 Tax B		Percentage ontribution		Based on Percentage				2022		2023		2024		2025	
									2.5% inc	rea	se year o	ver	year (201	9 (	PI%)	
Municipality	Am	ount														
1 Saanich	\$ 199,	600	28.88%	\$	179,562	\$	179,562	\$	184,051	\$	188,652	\$	193,368	\$	198,202	
2 Victoria	\$ 243,	397	35.22%	\$	218,962	\$	218,962	\$	224,436	\$	230,047	\$	235,798	\$	241,693	
3 Oak Bay	\$ 48,	936	7.08%	\$	44,024	\$	44,024	\$	45,124	\$	46,252	\$	47,409	\$	48,594	
4 Esquimalt	\$ 38,	170	5.52%	\$	34,338	\$	34,338	\$	35,197	\$	36,077	\$	36,978	\$	37,903	
5 Colwood	\$ 36,	968	5.35%	\$	33,257	\$	33,257	\$	34,088	\$	34,940	\$	35,814	\$	36,709	
6 C Saanich	\$ 28,	383	4.11%	\$	25,534	\$	25,534	\$	26,172	\$	26,827	\$	27,497	\$	28,185	
7 Sooke	\$ 18,	524	2.68%	\$	16,664	\$	16,664	\$	17,081	\$	17,508	\$	17,946	\$	18,394	
8 Sidney	\$ 29,	045	4.20%	\$	26,129	\$	26,129	\$	26,782	\$	27,452	\$	28,138	\$	28,841	
9 N Saanich	\$ 20,	073	2.90%	\$	18,058	\$	18,058	\$	18,509	\$	18,972	\$	19,446	\$	19,933	
10 View Royal	\$ 23,	071	3.34%	\$	20,755	\$	20,755	\$	21,274	\$	21,806	\$	22,351	\$	22,910	
11 Highlands	\$ 4,	913	0.71%	\$	4,419	\$	4,419	\$	4,530	\$	4,643	\$	4,759	\$	4,878	
Total	\$ 691,	081	100.00%	\$	621,701	\$	621,701	\$	637,244	\$	653,175	\$	669,504	\$	686,242	

# We're Grateful For Your Support!

Representing the largest population of the South Island region, the District of Saanich (and their Planning, Transportation and Economic Development Committee) are key partners in the movement to create an inclusive, resilient economy that values quality of life.